



Springtime! Here in Santa Barbara we pray rain showers will bring some flowers. Choose a lovely floral, set it with a leafy green and center it with some yellow sunshine.

## Cutting

Spring floral print:

Two 4-7/8" squares. Cut diagonally once.

Yellow:

One 4-1/2" square.

White or white on white print:

Four 2-7/8" squares. Cut diagonally once.

Green:

Four 2-1/2" squares. Four 4-1/2" squares.

## Assembly

1. Piece the triangle units as shown below. Press to triangles. Make 4 units.

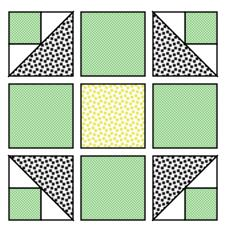


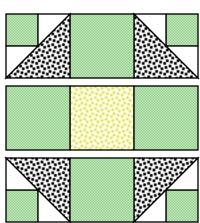


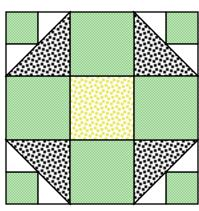




2 Arrange the triangle units and the squares to make the Eva's Choice block. Sew into rows. Press seams toward green squares. Sew rows together. Block should measure 12-1/2".







Bring your block to the April CQG meeting. Please contact Marty Frolli with any questions.